## BELL MEMORIAL PUBLIC LIBRARY

# The Bell Bulletin

#### July 2020

Library Hours: Monday—Thursday: 9:00 am—7:00 pm Friday & Saturday: 9:00 am—5:00 pm Sunday: 1:00 pm-5:00 pm

> Phone: 574=353-7234 Fax: 574-353-1307

Director: Stephen Boggs sboggs@bell.lib.in.us



## 2020 Summer Reading Program



## **Bell Memorial Public Library 2020 Summer**

Reading Program July 6th—August 8th Sign up today! Open to all age groups! Prizes available! For more information, please contact Sharon Kindig, Children's Coordinator at skindig@bell.lib.in.us or Natalie Salazar,YA/Programming Coordinator at nsalazar@bell.lib.in.us or by phone at 574-353-7234

on the web: www.bell.lib.in.us Follow us on Facebook: Bell Memorial Public Library



## Recipe: All-American Burger Dog

Prep: 10 mins Cook: 10 mins Total: 20 mins Serves: 2

**Ingredients:** 

1 pound ground beef (80% lean) salt and freshly ground black pepper to taste 2 slices Cheddar cheese 2 extra-long hot dog buns 4 teaspoons mayonnaise 2 tablespoons ketchup



Place half the ground beef on a sheet of plastic wrap. Pat it into a rectangular shape, about 1/2 inch thick, 8 1/2 inches long, and 4 inches wide. Season with salt and pepper. Roll the beef into a log, using the plastic wrap as a guide. Season with more salt and pepper. Wrap the plastic tightly around the log and twist both ends tight. Pat gently to slightly flatten. Repeat with remaining ground beef.


Preheat an outdoor grill for medium-high heat and lightly oil the grate. Remove the burger dogs from the plastic wrap and place on the grill, perpendicular to the grates. Cook until burgers are browned but still pink inside, 4 to 5 minutes, flip, and cook another 2 to 3 minutes. Place a slice of cheese on each burger dog and grill to medium doneness (an instant-read thermometer inserted into the center should read at least 140 degrees F/60 degrees C). Remove and rest 3 to 4 minutes.

Toast hot dog buns on the grill and spread each with 2 teaspoons mayonnaise. Place burger dog on each bun and squirt 1 tablespoon of ketchup on top.

#### Page 2

## ~Virtual Creative Corner~

We will not be hosting Creative Corner this month due to our Summer Reading Program. Creative Corner will resume in August. Watch our website www.bell.lib.in.us or our Facebook page www.facebook.com (search for Bell Memorial Public Library) for details.



## ~Kids/Teens & Young Adults~

**Kids:** Parents, we have a plastic tote located at our main entrance that contains packets full of activities that the kids can do while at home. The packets change each week, so be sure to check back often. We are also posting kids crafts each week to our Facebook page www.facebook.com; search for Bell Memorial Public Library.

## **Teens & Young Adults:**

Keep an eye out on the Teen Facebook page www.facebook.com; search for bmpl teens for updates and craft projects!

#### The Bell Bulletin



Strength Tears A Path To Crying


Page 4

### Download the free app today !





Just Added to Hoopla Digital!











Hoopla is a digital media service that allows you to borrow movies, music, audiobooks, e-books, comics and TV shows to enjoy on your computer, tablet, or phone. With no waiting, titles can be streamed immediately or downloaded to phones or tablets for offline enjoyment later; titles cannot be downloaded to computers. Come see any staff member at Bell Memorial Public Library for information on how to get started.

Page 5





Sun	Mon	Tue	Wed	Thu	Fri	Sat

			1	2	3	4 Closed
5	<b>6</b> Summer Reading Program begins	7	8	9	10	11
12	13	14	15	16	17	18
19	20	21	22	23	24	25
26	27	28	29	30	31	